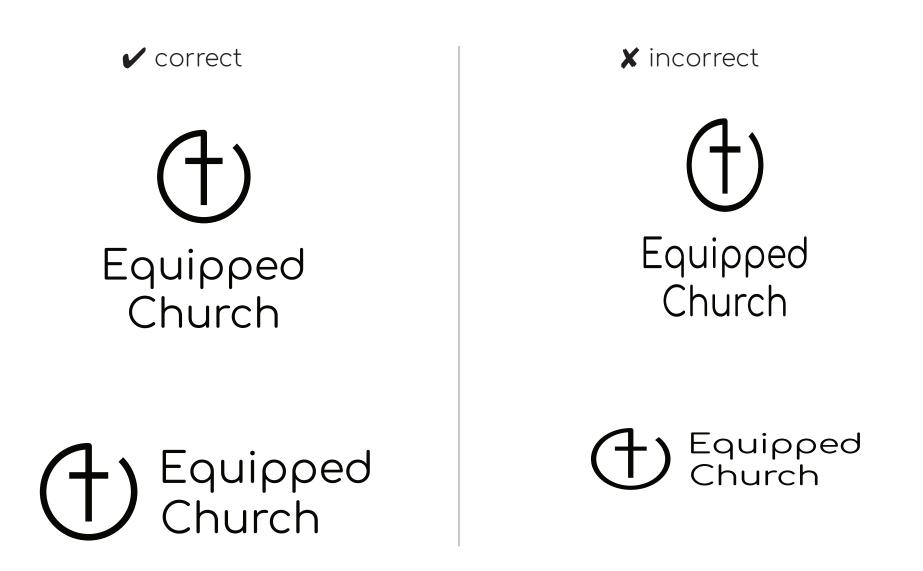
Equipped Church

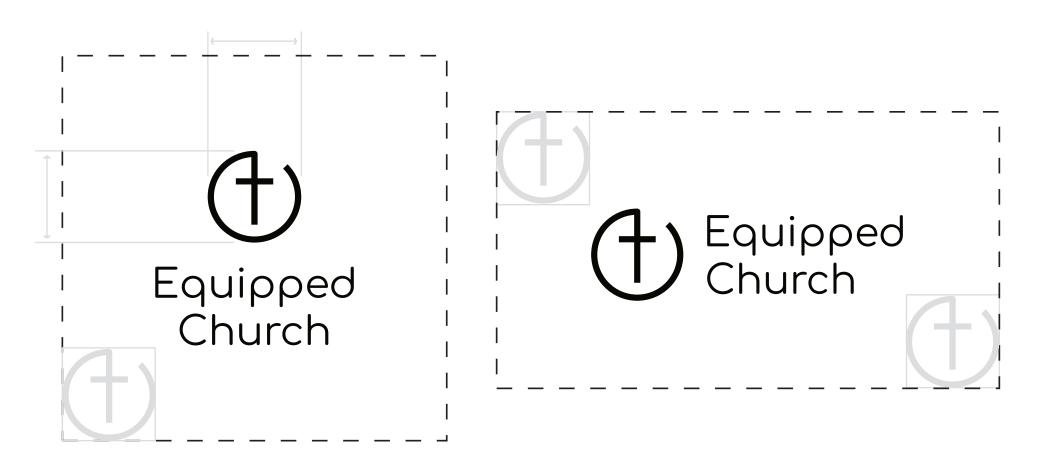
Brand User Guide

All elements are available for download at AssetBrand.com/Equipped


Proportions - Keep logo proportions correct, be sure not to stretch the logo either vertically or horizontally.



Logo Isolation - Keep a clear space around the logo - Not less than the diameter of the "e" cross icon.



Minimum Logo Size - Do not use The Equipped Church logo smaller than indicated. The "e cross" icon should be no smaller than 6mm (0.236in) high



Colors - The Equipped Church logo can be used in full color blue, black, white, a percentage of black, or in spot color blue.

- Only use colors from the colors palate below.
- Always use the artwork at AssetBrand.com/Equipped




Colors and Shading - Avoid low contrast image backgrounds. Do not use an image background for the logo.









✓ correct - with adequate clear space around the logo. **Logo Backgrounds** - The Equipped Church logo must be used on flat backgrounds that do not clash with or drown the logo.



Logo and Icon - The Equipped Church icon may be used with or without the logotext, and the logotext could be used with or without the icon.



"e" cross icon usage - The Equipped Church icon may be used cropped and / or tinted in designs separate from the logo as a style element.





Fonts - For the sake of consistency only use the artwork supplied at **AssetBrand.com/Equipped**

The Equipped Church Fonts:

ComfortA Regular ABCDEFGHIJKLMNOPQRSTUVWXYZ abcdefghijklmnopqrstuvwxyz 01234567890 &!?



ComfortA Bold ABCDEFGHIJKLMNOPQRSTUVWXYZ abcdefghijklmnopqrstuvwxyz 01234567890 &!?

ComfortA Light ABCDEFGHIJKLMNOPQRSTUVWXYZ abcdefghijklmnopqrstuvwxyz 01234567890 &!? Equipped Church Logo - Always use the artwork at AssetBrand.com/Equipped

Designer: Alan Jones / alan@grouplands.com | 253 590 8163

